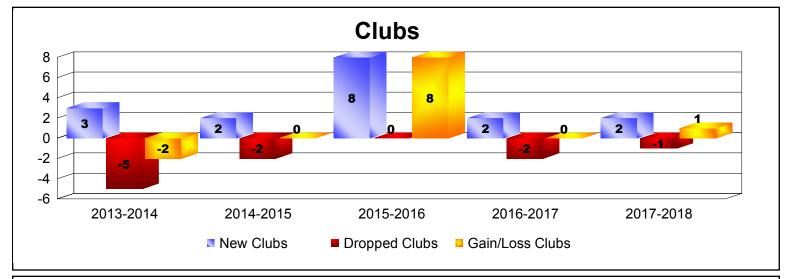
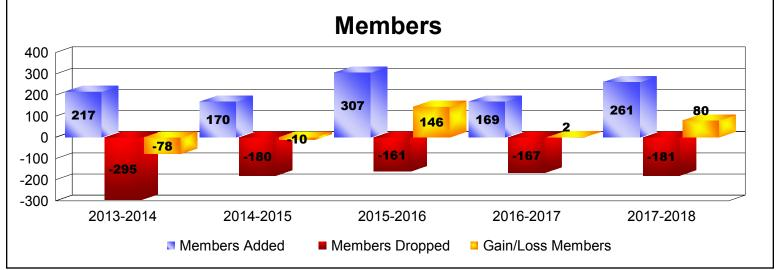
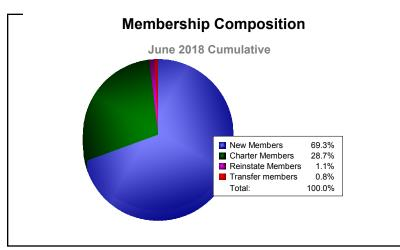
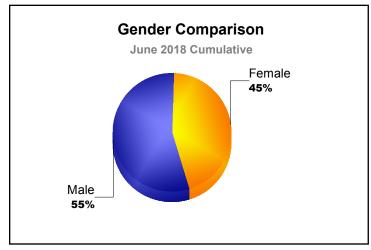
District 124 As of June 2018 Cumulative

Year	New Clubs	Dropped Clubs	Gain/ Loss Clubs	New Members	Charter Members	Reinstate Members	Transfer Members	Total Member Added	Total Members Dropped	Gain/ Loss Members
2013-2014	3	-5	-2	98	98	14	7	217	-295	-78
2014-2015	2	-2	0	101	59	8	2	170	-180	-10
2015-2016	8	0	8	119	179	6	3	307	-161	146
2016-2017	2	-2	0	118	46	2	3	169	-167	2
2017-2018	2	-1	1	181	75	3	2	261	-181	80
Average	3	-2	1	123	91	7	3	225	-197	28









MBR0065 Page 1 of 1 8/27/2018 9:22:46AM